

September 12, 2023

### Daily Currency & Commodities Outlook

Daily Recommendations						
Commodity/Index	Expiry	Action	Entry	Target	Stop Loss	Time Frame
Copper	September	Buy	730.5-731	737	727	Intraday
USDINR	September	Sell	83.05-83.06	82.90	83.15	Intraday

#### **Research Analysts**

Raj Deepak Singh rajdeepak.singh@icicisecurities.com Saif Mukadam saif.mukadam@icicisecurities.com Anup Sahu anup.sahu@icicisecurities.com

## **Daily Snapshot**



#### **News and Developments**

- Spot Gold prices edged up yesterday on soft dollar. Further, some of the policymakers signalled pause in central bank rate hike cycle ahead of their meeting scheduled next week
- As per CME Fedwatch tool expectations for Fed to keep rate steady at the upcoming meeting stand at 92% while, prospects for increase by 25bps in November meeting stand at 38%
- Yield on benchmark US 10-year treasury note was up by 2.8 basis points to 4.284% and 2-year treasury yield, which typically moves in step with interest rate expectations was unchanged at 4.984%
- US Dollar softened ahead of inflation data due on Wednesday. Further, US Fed is widely expected to hit a pause button at its policy meeting next week
- Yen strengthened sharply against dollar amid comments from Bank of Japan Governor Kazuo Ueda that amplified expectations that central bank could shift away from its negative interest rate policy
- Crude oil price ended on positive note mostly due to weakness in dollar and ongoing anxieties over supply tightness in coming months. Further, strength in crude crack spread proved supportive for oil prices, as higher crack spread inspires refiners to boost their crude purchases. However, sharp upside was capped on global energy demand concerns
- Copper prices edged higher amid stronger Chinese currency and buoyant loan data from China. Further, weakness in dollar and improved global market sentiments supported industrial metal

Price Performance						
Commodity	LTP (₹)	Change	LTP (\$)	Change		
Gold	59369	0.08%	1922.30	0.17%		
Silver	71942	0.53%	23.08	0.66%		
Copper	734.6	1.56%	8402.00	1.94%		
Aluminium	203.2	0.77%	2205.50	1.01%		
Zinc	223.5	1.98%	2509.50	2.70%		
Lead	189.6	0.66%	2249.00	0.97%		
WTI Crude Oil	7248	-0.14%	87.29	-0.25%		
US Nat Gas	217.0	0.51%	2.61	0.12%		

Drico Dorformano

#### **Domestic Currencies**

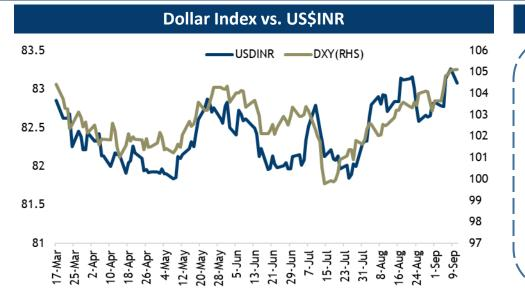
Futures	Close	% Change	Open Interest	Change in Ol	Volume	Change in Vol
USDINR (26th Sep)	83.09	0.02%	3883320	154765	2523411	-216674
EURINR (26th Sep)	89.19	0.20%	126341	-10146	95681	-28022
CBPINR (26th Sep)	103.94	0.25%	184758	-23631	156189	-53071

Daily Strategy Follow-up						
Commodity/Index	Expiry	Action	Entry	Target	Stoploss	Comment
Orude Oil	September	Sell	7255-7260	7145	7320	Profit Booked
USDINR	September	Sell	83.12-83.13	82.90	83.22	Not Initiated

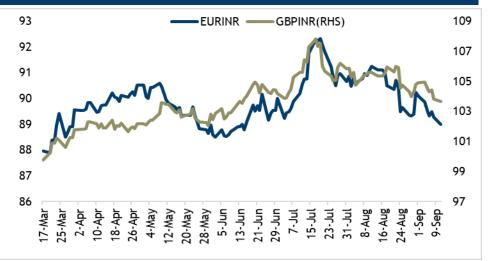
#### Source: Bloomberg, Reuters, ICICI Direct Research

# **Currency Outlook**





#### **EURINR vs. GBPINR**



#### **Rupee Outlook**

- Rupee ended the day on a weaker note despite correction in the dollar and strong domestic equities. The higher crude oil prices capped the upside in the rupee.
- The pair is expected to face the hurdle near 83.20 and move back towards 82.80 amid weakness in the US dollar. Further, expectation of pause in Federal reserve interest rates in the September meeting may restrict the upside in the dollar index. Meanwhile, investors will keep an eye on today's domestic inflation numbers, which is expected to remain above the RBI's higher limit at 6%. USDINR is expected to appreciate towards 82.80, as long as it trades below 83.20

#### **Euro and Pound Outlook**

Euro gained more than 0.40% on Monday amid weakness in the dollar. However, the gains were capped after the European commission cuts its 2023 Eurozone GDP forecast to 0.8% from an earlier projection of 1.1%. The pair is likely to remain in the range of 1.070-1.0750 ahead of the key economic numbers. Above 1.0750 it would extend its rebound towards 1.0780. EURINR is likely to find the support near 88.80 and move back towards 89.30 mark

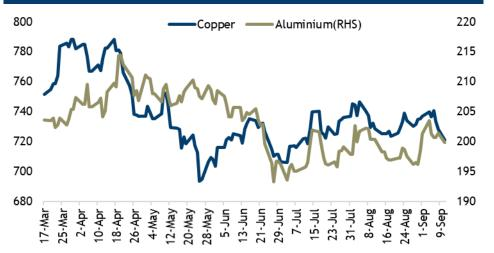
The pound edged higher amid correction in the dollar. The pair is expected to hold the support of 200 day EMA at 1.2450 and rebound towards 1.2550 amid softness in the dollar. Meanwhile, traders will eye on key job data from the region. GBPINR is expected to find support near 103.40 and move back towards 104.10.

# Metal's Outlook





#### MCX Copper vs. Aluminium



#### **Bullion Outlook**

- Spot gold is likely to rise towards \$1930 levels as long as it sustains above \$1910 levels (200-Day EMA) amid weak dollar and expectation of correction in US treasury yields across curve. Further, investors will also focus on PPI and retail sales data along with inflation figures to get cues on interest rate outlook. US Federal Reserve is widely expected to hit pause button from upcoming meeting scheduled next week. As per CME Fed Watch tool investors now see a 92% chance of Fed holding its rate steady in September meeting
- MCX Gold prices is likely to move north towards 59,200 level as long as it trades above the support level of 58,750 levels
- MCX Silver is expected to rise back towards 72,700 level as long as it sustains above 71,500 level

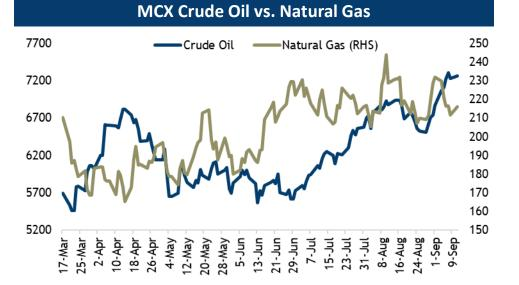
#### **Base Metal Outlook**

- Copper prices are expected to trade with positive bias amid weak dollar, appreciation in Chinese Yuan and as Chinese credit data boosted sentiments. Meanwhile, sharp upside may be capped on expectation of disappointing economic data from Euro Zone. Additionally, investors will also analyze Chinese housing data along with industrial output numbers due this week
- MCX Copper may rise further towards 737 levels as long as it trades above 727 levels
- MCX aluminium is expected to move upward towards 203.00 level as long as it holds the support level of 200.00 level

Source: Bloomberg, Reuters, ICICI Direct Research

# **Energy Outlook**





### Energy Outlook

- NYMEX Crude oil is expected to face hurdle near \$88.20 and slip back towards \$86 level as economic concerns in major countries would weigh on fuel demand outlook. European Commission forecast euro zone to grow more slowly than previously expected in 2023 and 2024. Additionally, traders await a slew of economic data from US, UK and Europe that could give cues on interest rate outlook. Meanwhile, investors will await industry data on US crude stockpiles
- MCX Crude oil October is likely to slip back towards 7100 level as long as its sustains below 7260 levels
- MCX Natural gas is expected to move upwards towards 223 level as long as it stays above 210 level on forecast of mixed weather outlook

Daily Commodity Pivot Levels						
Commodity	S2	S1	Pivot	R1	R2	
Gold	59201	59285	59420	59504	59639	
Silver	71329	71636	71966	72273	72603	
Copper	722.1	728.4	731.8	738.1	741.5	
Aluminium	201.5	202.4	203.0	203.8	204.4	
Znc	218.4	220.9	222.6	225.1	226.8	
Lead	188.2	188.9	189.3	190.0	190.4	
Orude Oil	7143	7195	7250	7302	7357	
Nat Gas	208	213	216	220	224	

#### **Daily Currency Pivot Levels**

Futures	S2	S1	Pivot	R1	R2
US\$INR (Sep)	82.79	82.94	83.03	83.18	83.27
US\$INR (Oct)	82.90	83.04	83.13	83.27	83.36
EURINR (Sep)	88.90	89.04	89.15	89.30	89.41
EURINR (Oct)	89.11	89.25	89.35	89.49	89.59
CBPINR (Sep)	103.45	103.69	103.93	104.17	104.41
GBPINR (Oct)	103.54	103.80	104.03	104.29	104.52
JPYINR (Sep)	56.55	56.65	56.84	56.94	57.13
JPYINR (Oct)	56.92	57.03	57.22	57.33	57.52

### **Key Parameters**



Major Currency Pairs					
Currencies	Close	Pvs. Close	% Change		
DXY	105.06	104.86	0.19%		
US\$INR	83.21	83.14	0.09%		
EURUSD	1.0696	1.0727	-0.29%		
EURINR	89.16	89.22	-0.06%		
GBPUSD	1.2472	1.2507	-0.28%		
ŒPINR	103.76	104.37	-0.59%		

### 10 year government - Global Bonds Yields

Country	Close	Pvs. Close	Change
India	7.177	7.209	-0.032
US	4.244	4.280	-0.0356
Germany	2.614	2.653	-0.039
UK	4.454	4.533	-0.079
Japan	0.657	0.660	-0.003

		US Crude Stocks Change (Barrels)						
Commodity	Forecast	Actual	Time (IST)	Release Date				
Copper	-2.06M	-6.3M	8:30 PM	9/7/2023				
Aluminium	-2.2M	-10.6M	8:00 PM	8/30/2023				
Zinc	-2.9M	-6.1M	8:00 PM	8/23/2023				
Lead	-2.4M	-6.0M	8:00 PM	8/16/2023				
Nickel	2.1M	5.9M	8:00 PM	8/9/2023				
	-0.9M	-17M	8:00 PM	8/2/2023				
	-2.20M	-0.6M	8:00 PM	7/26/2023				

LME Warehouse Stocks (Tonnes)						
Commodity	Current Stock	Change in Stock	% Change			
Copper	134525	400	0.30%			
Aluminium	495875	-3600	-0.72%			
Zinc	141775	-1650	-1.15%			
Lead	52550	-425	-0.80%			
Nickel	38280	300	0.79%			

### **Economic Calendar**



Date & Time (IST)	Country	Data & Events	Actual	Expected	Previous	Impact
Monday, September 11, 2023						
1:30 PM	China	New Loans	1360B	1275B	346B	Medium
Tuesday, September 12, 2023						
11:30 AM	UK	Claimant Count Change		17.1K	29.0K	High
11:30 AM	UK	Average Earnings Index 3m/y		8.20%	8.20%	Medium
2:30 PM	Europe	German ZEW Economic Sentiment		-15.00	-12.30	Medium
5:30 PM	India	Industrial Production		4.1%	3.7%	Medium
5:30 PM	India	Inflation Rate		6.8%	7.4%	High
Wednesday, September 13, 2023						
11:30 AM	UK	GDP m/m		-0.2%	0.5%	High
2:00 PM	Europe	Industrial Production m/m		-0.6%	1.8%	Medium
6:00 PM	US	CPI y/y		3.6%	3.2%	High
8:00 PM	US	Crude Oil Inventories		-	(-6.3)M	Medium
Thursday, September 14, 2023						
5:45 PM	Europe	Main Refinancing Rate		4.25%	4.25%	High
6:00 PM	US	PPI m/m		0.4%	0.3%	High
6:00 PM	US	Retail Sales m/m		0.2%	0.7%	High
6:00 PM	US	Unemployment Claims		225k	216k	High
6:15 PM	Europe	ECB Press Conference		-	-	High
Friday, September 15, 2023						
7:30 AM	China	Industrial Production y/y		3.9%	3.7%	High
7:30 AM	China	Retail Sales y/y		3.00%	2.50%	Medium
6:00 PM	US	Empire State Manufacturing Index		-9.50	-19.00	High
6:45 PM	US	Industrial Production m/m		0.20%	1.00%	High
7:30 PM	US	Prelim UoM Consumer Sentiment		69.20	69.50	High





Pankaj Pandey	Head – Research	pankaj.pandey@icicisecurities.com
	ICICI Direct Research Desk,	
	ICICI Securities Limited,	
	Third Floor, Brillanto House,	
	Road No 13, MIDC,	
	Andheri (East)	
	Mumbai – 400 093	
	research@icicidirect.com	

### Disclaimer



I/We, , Raj Deepak Singh BE, MBA (Finance), Saif Mukadam BSc, MMS (Finance), Anup Sahu BSc, MBA (Finance) Research Analysts, authors and the names subscribed to this report, hereby certify that all of the views expressed in this research report accurately reflect our views about the subject issuer(s) or security: that all of the views expressed in this research report accurately reflect our views about the subject issuer(s) or security: that no part of our compensation was, is, or will be directly or indirectly related to the specific recommendation(s) or view(s) in this report. It is also confirmed that above mentioned Analysts of this report have not received any compensation from the companies mentioned in the report.

#### Terms & conditions and other disclosures:

ICICI Securities Limited (ICICI Securities) is a full-service, integrated investment banking and is, inter alia, engaged in the business of stock brokering and distribution of financial products.

ICICI Securities is Sebi registered stock broker, merchant banker, investment adviser, portfolio manager and Research Analyst. ICICI Securities is registered with Insurance Regulatory Development Authority of India Limited (IRDAI) as a composite corporate agent and with PFRDA as a Point of Presence. ICICI Securities Limited Research Analyst SEBI Registration Number – INIHO0000990. ICICI Securities Limited SEBI Registration is INZ000183631 for stock broker. Registered Office Address: ICICI Venture House, Appasaheb Marathe Marg, Prabhadevi, Mumbai – 400 025. CIN: L67120MH1995PLC086241, Tel: (91 22) 6807 7100. ICICI Securities is a subsidiary of ICICI Bank which is India's largest private sector bank and has its various subsidiaries engaged in businesses of housing finance, asset management, life insurance, general insurance, venture capital fund management, etc. ("associates"), the details in respect of which are available on www.icicibank.com.

#### Investments in securities market are subject to market risks. Read all the related documents carefully before investing.

Registration granted by Sebi and certification from NISM in no way guarantee performance of the intermediary or provide any assurance of returns to investors. None of the research recommendations promise or guarantee any assured, minimum or risk-free return to the investors.

Name of the Compliance officer (Research Analyst): Mr. Atul Agrawal Contact number: 022-40701000 E-mail Address: complianceofficer@icicisecurities.com

For any queries or grievances: Mr. Prabodh Avadhoot Email address: headservicequality@icicidirect.com Contact Number: 18601231122

ICICI Securities is one of the leading merchant bankers/ underwriters of securities and participate in virtually all securities trading markets in India. We and our associates might have investment banking and other business relationship with a significant percentage of companies covered by our Investment Research Department. ICICI Securities and its analysts, persons reporting to analysts and their relatives are generally prohibited from maintaining a financial interest in the securities or derivatives of any companies that the analysts cover.

Recommendation in reports based on technical and derivative analysis centre on studying charts of a stock's price movement, outstanding positions, trading volume etc as opposed to focusing on a company's fundamentals and, as such, may not match with the recommendation in fundamental reports. Investors may visit icicidirect.com to view the Fundamental and Technical Research Reports.

Our proprietary trading and investment businesses may make investment decisions that are inconsistent with the recommendations expressed herein.

The information and opinions in this report have been prepared by ICICI Securities and are subject to change without any notice. The report and information contained herein is strictly confidential and meant solely for the selected recipient and may not be altered in any way, transmitted to, copied or distributed, in part or in whole, to any other person or to the media or reproduced in any form, without prior written consent of ICICI Securities. While we would endeavour to update the information herein on a reasonable basis, ICICI Securities is under no obligation to update or keep the information current. Also, there may be regulatory, compliance or other reasons that may prevent ICICI Securities from doing so. Non-rated securities indicate that rating on a particular security has been suspended temporarily and such suspension is in compliance with applicable regulations and/or ICICI Securities policies, in circumstances.

This report is based on information obtained from public sources and sources believed to be reliable, but no independent verification has been made nor is its accuracy or completeness guaranteed. This report and information herein is solely for informational purpose and shall not be used or considered as an offer document or solicitation of offer to buy or sell or subscribe for securities or other financial instruments. Though diseminated to all the customers simultaneously, not all customers may receive this report at the same time. ICICI Securities or other financial instruments as customers investment or strategy is suitable or a representation that and vice or a representation to at stady or our specific circumstances. The securities discussed and tax advice or a representation that and not be used or suitable for all investors, who must make their own investment decisions, based on their own investment objectives, financial positions and needs of specific recipient. This may not be taken in substitution for the exercise of independent judgment by any recipient. The recipient should independently evalue the investment risks. The value and return on investment may vary because of changes in interest rates, foreign exchange rates or any other reason. ICICI Securities accepts no liabilities whatsoever for any loss or damage of any kind arising out of the use of this report. Past performance is not necessarily a guide to change without notice.

ICICI Securities or its associates might have managed or co-managed public offering of securities for the subject company or might have been mandated by the subject company for any other assignment in the past twelve months.

ICICI Securities or its associates might have received any compensation from the companies mentioned in the report during the period preceding twelve months from the date of this report for services in respect of managing or co-managing public offerings, corporate finance, investment banking or merchant banking, brokerage services or other advisory service in a merger or specific transaction.

ICICI Securities or its associates might have received any compensation for products or services other than investment banking or merchant banking or brokerage services from the companies mentioned in the report in the past twelve months.

ICICI Securities encourages independence in research report preparation and strives to minimize conflict in preparation of research report. ICICI Securities or its associates or its analysts did not receive any compensation or other benefits from the companies mentioned in the report or third party in connection with preparation of the research report. Accordingly, neither ICICI Securities and their relatives have any material conflict of interest at the time of publication of this report.

Compensation of our Research Analysts is not based on any specific merchant banking, investment banking or brokerage service transactions.

ICICI Securities or its subsidiaries collectively or Research Analysts or their relatives do not own 1% or more of the equity securities of the Company mentioned in the report as of the last day of the month preceding the publication of the research report.

### Disclaimer



Since associates of ICICI Securities and ICICI Securities as an entity are engaged in various financial service businesses, they might have financial interests or actual/ beneficial ownership of one percent or more or other material conflict of interest in various companies including the subject company/companies mentioned in this report.

ICICI Securities may have issued other reports that are inconsistent with and reach different conclusion from the information presented in this report.

Neither the Research Analysts nor ICICI Securities have been engaged in market making activity for the companies mentioned in the report.

We submit that no material disciplinary action has been taken on ICICI Securities by any Regulatory Authority impacting Equity Research Analysis activities.

This report is not directed or intended for distribution to, or use by, any person or entity who is a citizen or resident of or located in any locality, state, country or other jurisdiction, where such distribution, publication, availability or use would be contrary to law, regulation or which would subject ICICI Securities and affiliates to any registration or licensing requirement within such jurisdiction. The securities described herein may or may not be eligible for sale in all jurisdictions or to certain category of investors. Persons in whose possession this document may come are required to inform themselves of and to observe such restriction.